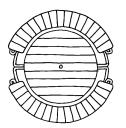


ANCHORING INSTRUCTIONS





ANCHORING THE TABLE THE CIRCLE THE BOW

INFORMATION

- This ground anchor can be used for fixing The Table / The Circle to a solid surface such as concrete or paving.
- $\bullet\,$ The anchor does not preclude theft.

TOOLS

- Stone drill 8 mm
- Hammer
- Wrench 13 mm

CONTACT

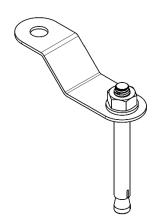
Do you have any questions, comments or suggestions about a product or our website? Do not hestitate to contact us.

Wünder - Ovenhoek 5, 8800 Roeselare, Belgium +32 (0) 51 79 17 31 - info@wunder.be



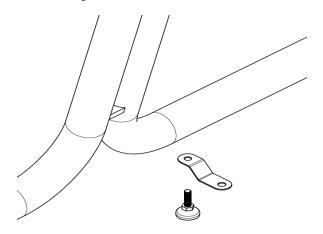
01

 \bullet The Table / The Circle anchoring set



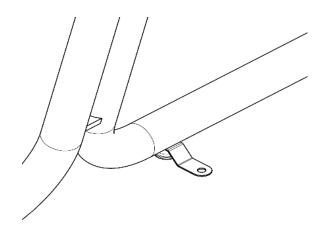
02

• Fix the stainless steel bracket to the levelling foot



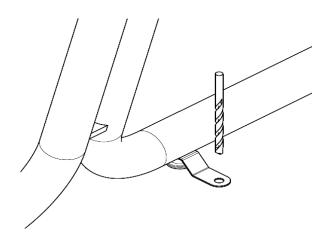
03

• Mark where the hole should be drilled



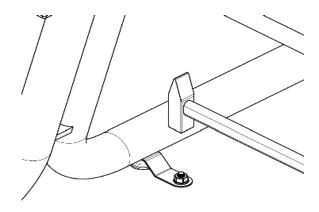
04

• Drill an 8 mm hole in the solid surface



05

• Tap the concrete anchor into the ground with a hammer



0.6

• Tighten the ground anchor securely

